# WESANCO ZSI

# **CUSH-A-BLOCK®**

75% FASTER STRUT INSTALL AND CHANGE-OUT



## **Green Product - Not Just Because of its Color**





- Simple to
  Lift and Carry
- Water Flow-through

  CHSH-A-BLOCK

  Helps Prevent
  Mold & Ice Dams

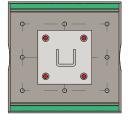
- 100% Recycled Rubber Qualifies for LEED Credits
- Meets the Buy America Act and ARRA
- Resistant to Freeze and Thaw

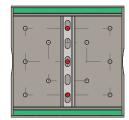
- Dampens Vibrations
- Compatible with Most Rooftop Materials
- Eco-Green Reflective Safety Strip Won't Peel

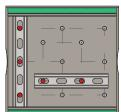
### Cush-a-Block Biggie - CBB Series

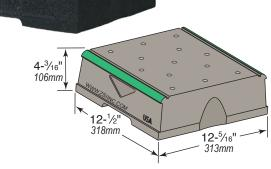
Part No.	Uniform Load		
СВВ	7,500 lbs (33.36 kN)		

Spacing of embedded fasteners allow direct attachment of strut fittings and channel to the Biggie Block





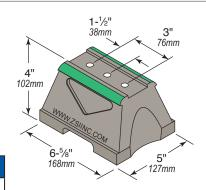


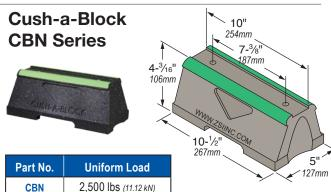


#### Cush-a-Block Mini CBM Series



Part No.	Uniform Load		
СВМ	400lbs (1.78 kN)		





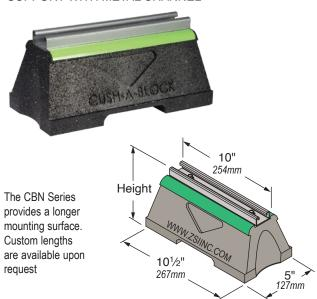
ZSIINC.COM | 800-323-7053



## **Rooftop Support System**

#### **CUSH-A-BLOCK - CBN SERIES**


SUPPORT WITH METAL CHANNEL



Part No.	No. of Bases	Height	Strut Length	Total Length	Uniform Load Lbs (kN)*	
CBN-	CBN-Support With 13/16" (21mm) Pre-Galv. or Hot Dip Galv. Steel Channel					
CBN1S	1	4- <sup>13</sup> / <sub>16</sub> " (122mm)	10" (254mm)	10- <sup>1</sup> /2" (267mm)	2,500 * (11.12 kN)	
CBN2S	2		22" (559mm)	22- <sup>1</sup> /2" (572mm)	5,000 * (22.24 kN)	
CBN3S	3		34" (864mm)	34- <sup>1</sup> /2" (876mm)	7,500 * (33.36 kN)	
CBN4S	4		46" (1.17m)	46- <sup>1</sup> /2" (1.18m)	10,000 * (44.48 kN)	
CBN-Support With 1-%" (41mm) Pre-Galv. or Hot Dip Galv. Steel Channel						
CBN1D	1		10" (254mm)	10- <sup>1</sup> /2" (267mm)	2,500 * (11.12 kN)	
CBN2D	2	5- <sup>5</sup> /8" (143mm)	22" (559mm)	22- <sup>1</sup> /2" (572mm)	5,000 * (22.24 kN)	
CBN3D	3		34" (864mm)	34- <sup>1</sup> /2" (876mm)	7,500 * (33.36 kN)	
CBN4D	4		46" (1.17m)	46- <sup>1</sup> /2" (1.18m)	10,000 * (44.48 kN)	
CBN Support With 2-7/16" (62mm) Pre-Galv. or Hot Dip Galv. Steel Channel						
CBN1RD	1	6- <sup>7</sup> / <sub>16</sub> " (164mm)	10" (254mm)	10- <sup>1</sup> /2" (267mm)	2,500 * (11.12 kN)	
CBN2RD	2		22" (559mm)	22- <sup>1</sup> /2" (572mm)	5,000 * (22.24 kN)	
CBN3RD	3		34" (864mm)	34- <sup>1</sup> /2" (876mm)	7,500 * (33.36 kN)	
CBN4RD	4		46" (1.17m)	46- <sup>1</sup> /2" (1.18m)	10,000 * (44.48 kN)	
	* This load is only for the capacity of the components in this assembly.  Please consult roofing manufacturer or engineer for roof load capacity.					


# CUSH-A-BLOCK MINI WITH RAISED STRUT

Support with Raised 1-5/8" Pre-Galv. or Hot Dip Galv. Metal Channel



# CUSH-A-BLOCK MINI WITH RAISED CUSH-A-RING

Support with Raised SPH Cush-A-Ring Clamp for Copper Tube or Steel Tube or Pipe

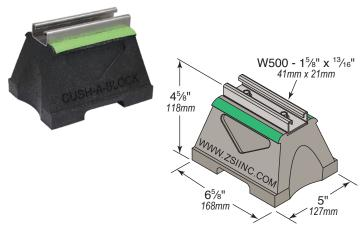


Support With Raised SPP Cush-A-Ring Clamp for PEX, CPVC,



#### **CUSH-A-BLOCK MINI - CBM SERIES**

SUPPORT WITH METAL CHANNEL



Part No.	Uniform Load Capacity (Lbs) *			
CBM-Support With <sup>13</sup> / <sub>16</sub> " Pre-Galv. or Hot Dip Galv. Steel Channel				
CBM1S	400 (11.78 kN)			
CBM-Support With 1-5/8" Pre-Galv. or Hot Dip Galv. Steel Channel				
CBM1D	400 (11.78 kN)			
* This load is only for the capacity of the components in this assembly.  Please consult roofing manufacturer or engineer for roof load capacity.				



